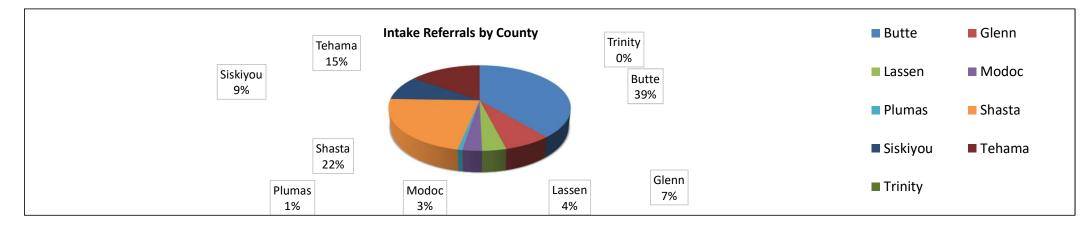
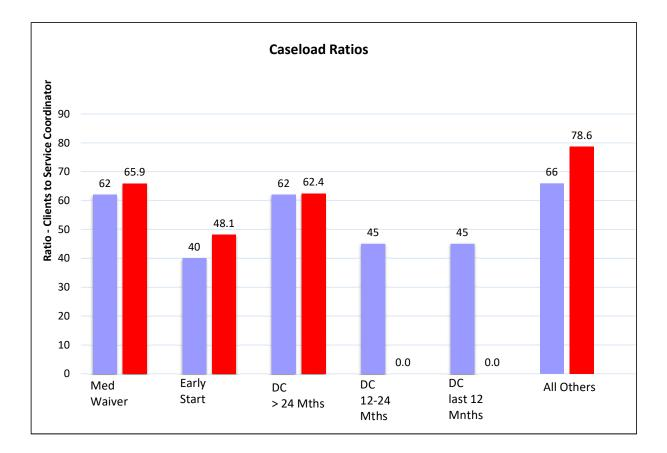
Intake Referrals

	Butte	Glenn	Lassen	Modoc	Plumas	Shasta	Siskiyou	Tehama	Trinity	Total
Parent	6	2	0	0	1	8	0	3	0	20
Relative	0	0	0	0	0	0	0	0	0	0
Medical/Dr/Hospital	9	0	0	0	0	7	5	4	0	25
Public Health Nurse	1	0	0	0	0	0	0	0	0	1
Educator/School	1	0	0	0	0	0	0	1	0	2
Self	1	0	0	0	0	0	0	0	0	1
Social Worker	1	0	0	0	0	0	2	2	0	5
Other Public Agency	0	0	0	0	0	0	0	0	0	0
Psychologist	0	1	0	0	0	0	0	0	0	1
FNRC Staff	0	0	0	0	0	0	0	0	0	0
Other	0	0	0	0	0	0	0	0	0	0
Early Intervention	35	7	5	4	0	16	6	11	0	84
Total	54	10	5	4	1	31	13	21	0	139
Percent	39%	7%	4%	3%	1%	22%	9%	15%	0%	100%



aseload Ratios	
	12/31/2023
Medicaid Waiver required ratio	62
Actual	65.9
Age 5 and under required ratio	40
Actual	48.1
Clients moved from DC more than 24 months	62
Actual	62.4
Clients moved from DC between 12 and 24 months	45
Actual	0.0
Clients moved from DC within last 12 months	45
Actual	0.0
All Others required	66
Actual	78.6

DC= Developmental Center

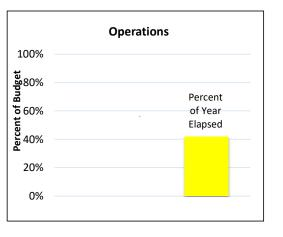


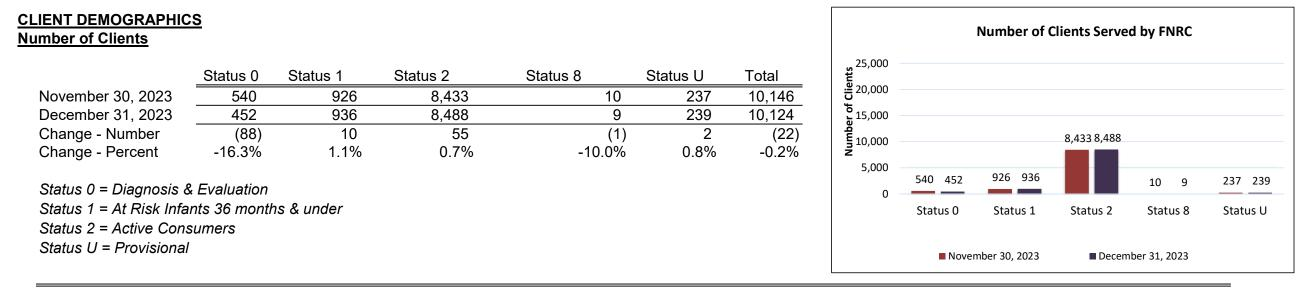
= Standard/Requirement/Budget/Goal
= Actual is better or Equal than Standard/Requirement/Budget/Goal
= Actual is worse than Standard/Requirement/Budget/Goal
= Actual is less than Standard/Requirement/Budget/Goal but may be ok
for the time of the fiscal year. Requires monitoring.

Human ResourcesHuman ResourcesNumber of Employees
Vacancies (Posted)262
2178
93%Number of Employees
93%2193%Number of Employees
93%93%93%Vacancies (Posted)93%93%

Fiscal (As of November 30, 2023)POS Budget, Non-CPP *
POS Actual YTD, Non-CPP
Percent of Year ElapsedAmountPercent\$96,696,674\$96,696,67441.7%Operations Budget, w/ CPP
Operations Actual YTD, w/ CPP
Percent of Year Elapsed\$33,070,180
\$12,163,54441.7%

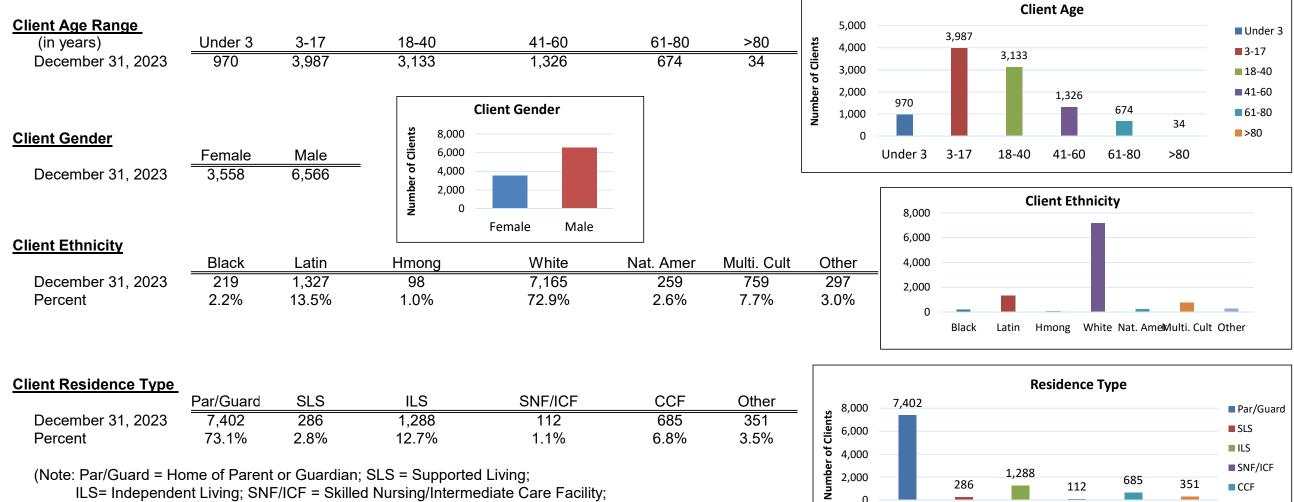
	Purchase of Service	
100%		
80%		Percent
80% 60% 40%		of Year Elapsed
40%		Гарзец
20%		_
0%		





Client Service TypeNumber of ClientsTraditional9967Self-Determination159

						Autism	November 30, 2023	Autism	December 31, 2023
Client Diagnosis						Epilepsy		Epilepsy	
<u>enent Blagnoolo</u>	Autism	Epilepsy	Cerb. Palsy	Int. Disability	Other	Cerb Palsy	70/	Cerb. Palsy	6%
November 30, 2023	4036	952	700	3900	674	📕 Int. Disab	7%	Int. Disab	
December 31, 2023	4087	950	699	3894	682	Other	39%	Other	40%
(note: Clients may have	e more then	one diagnosis	5)			38%	7% 9%	38%	7% 9%



286

SLS

ILS

0

Par/Guard

112

SNF/ICF

CCF

351

Other

CCF

Other

ILS= Independent Living; SNF/ICF = Skilled Nursing/Intermediate Care Facility;

CCF=Community Care Facility

				I OK I			2023					
lients by County by Re December 31, 2023	Butte	Glenn	Lassen	Modoc	Plumas	Shasta	Siskiyou	Tehama	Trinity	Other	Total	Residence
Parent/Guardian	2898	425	189	54	106	2307	357	954	76	36		7402
SLS	113	2	0	0	0	117	19	35	0	0		286
ILS	613	31	43	17	18	349	84	114	11	8		1288
SNF/IC	40	0	0	1	2	69	0	0	0	0		112
CCF	132	19	16	0	3	385	0	124	0	6		685
Other	94	12	8	1	2	126	14	61	1	32		351
Total County	3,890	489	256	73	131	3,353	474	1,288	88	82		10,124
Percent	38.42%	4.83%	2.53%	0.72%	1.29%	33.12%	4.68%	12.72%	0.87%	0.81%		
ients by County												
	Butte	Glenn	Lassen	Modoc	Plumas		asta	Siskiyou	Tehama	Trinity	Other	Total
December 31, 2023	3,890	489	256	73	131	3,353		474	1,288	88	82	10,124
Percent	38.42%	4.83%	2.53%	0.72%	1.29%	33.1	12%	4.68%	12.72%	0.87%	0.81%	100.00%
lient Language												
	English	Spanish	Miao (Hmong)	Mien	Laotian	Sign La	nguage	Other	Total			
December 31, 2023	9,493	448	50	15	5		0	93	10,124			
Percent	93.77%	4.43%	0.49%	0.15%	0.05%	0.2	0%	0.92%	100.00%			
	C	lients by Cour	nty					Client Lang	guage			
Trinity Other 0.87% 0.81% Butte 38.42% Glenn 4.68% Shasta 33.12% Plumas 1.29% 0.72%						Spanis 4.43%		Miao (Hmong 0.49%	B) Laotian 0.05%		anguage .20% Otł 0.9	
											English 93.77%	